







# Internet usage in 2007 Households and individuals

**Author: Maria SMIHILY** 

SCIENCE AND TECHNOLOGY

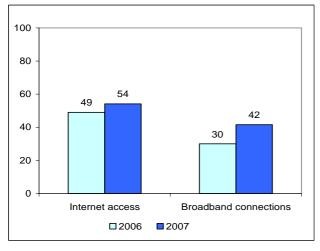
23/2007

POPULATION AND SOCIAL CONDITIONS

**INDUSTRY, TRADE AND SERVICES** 

# More than 40% of households use broadband to access the Internet

Figure 1: Internet access and broadband connections by households, EU27, 2006-2007 (%)

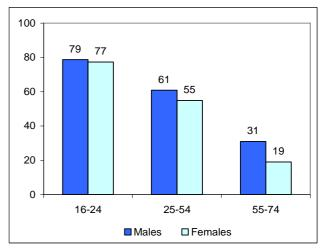


EU27 without MT

Source: Eurostat, ICT statistics

# Generation gap in the regular use of the Internet

Figure 2: Individuals who used Internet at least once a week, by age and gender, EU27, 2007 (%)

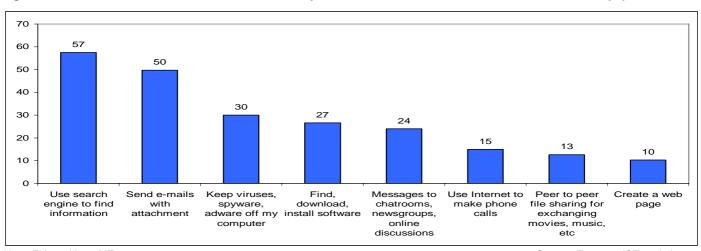


EU27 without MT

Source: Eurostat, ICT statistics

## Individuals' Internet skills: one in ten has created a web page

Figure 3: Individuals who have ever carried out specific Internet related activities in EU27, 2007 (%)



Note: EU27 without MT

Source: Eurostat, ICT statistics

Manuscript completed on: 29.11.2007
Data extracted on: 20.11.2007

ISSN 1977-0340 Catalogue number: KS-QA-07-023-EN-N © European Communities, 2007

Table 1: Internet access and broadband connections by households in EU27, 2006 - 2007 (%)

	Internet	access	Broadband connections			
	2006	2007	2006	2007		
EU27	49	54	30	42		
BE	54	60	48	56		
BG	17	19	10	15		
CZ	29	35	17	28		
DK	79	78	63	70		
DE	67	71	34	50		
EE	46	53	37	48		
IE	50	57	13	31		
EL	23	25	4	7		
ES	39	45	29	39		
FR	41	49	30	43		
IT	40	43	16	25		
CY	37	39	12	20		
LV	42	51	23	32		
LT	35	44	19	34		
LU	70	75	44	58		
HU	32	38	22	33		
МТ	:	:	:	:		
NL	80	83	66	74		
AT	52	60	33	46		
PL	36	41	22	30		
PT	35	40	24	30		
RO	14	22	5	8		
SI	54	58	34	44		
sĸ	27	46	11	27		
FI	65	69	53	60		
SE	77	79	51	67		
UK	63	67	44	57		
IS	83	84	72	76		
NO	69	78	57	67		

Note: EU27 without MT

Source: Eurostat, ICT statistics

Table 2: Individuals who used the Internet at least once a week – by age and gender, EU27, 2007 (%)

	Males			Females			
	16-24	25-54	55-74	16-24	25-54	55-74	
EU27	79	61	31	77	55	19	
BE	89	74	41	87	69	26	
BG	55	32	7	61	33	5	
CZ	73	49	21	74	44	11	
DK	94	87	58	96	84	47	
DE	90	78	44	87	69	26	
EE	89	64	19	92	71	22	
IE	71	59	24	61	54	17	
EL	60	39	7	53	27	2	
ES	77	54	17	77	46	9	
FR	84	67	34	84	63	23	
IT	61	45	17	57	34	6	
CY	58	41	14	57	37	6	
LV	90	57	15	93	58	14	
LT	87	45	10	86	51	9	
LU	92	86	60	88	71	29	
HU	81	54	21	79	57	16	
MT	:	:	:	:	:	:	
NL	95	92	64	98	87	46	
AT	79	76	41	80	63	24	
PL	77	41	12	77	40	8	
PT	77	41	13	77	33	6	
RO	50	23	4	48	21	2	
SI	83	56	16	82	58	9	
SK	86	56	14	73	59	10	
FI	98	86	48	98	87	40	
SE	95	84	61	86	82	49	
UK	83	76	50	83	68	33	
IS	99	91	70	99	90	60	
NO	95	90	61	88	86	54	

Note: EU27 without MT

Source: Eurostat, ICT statistics



Table 3: Individuals who have ever carried out specific Internet related activities, EU27, 2007 (%)

	Use a search engine to find information	Send email with attached files	Keep viruses, spyware, adware off my computer	Find, download and install software	Messages to chat rooms, newsgroups or online discussion	Use Internet to make phone calls	Peer-to-peer file sharing for movies, music	Create a web page
EU27	57	50	30	27	24	15	13	10
BE	66	59	26	20	21	12	10	8
BG	32	27	8	6	20	16	10	4
CZ	50	49	12	12	18	17	6	9
DK	80	72	60	52	33	25	13	18
DE	73	60	45	32	28	14	8	10
EE	61	59	23	26	43	28	22	18
IE	55	47	16	15	12	8	6	6
EL	36	26	13	12	11	6	9	5
ES	55	45	30	26	29	9	20	9
FR	59	55	41	38	25	29	14	14
IT	41	38	19	19	25	13	13	9
CY	37	29	15	11	8	9	7	5
LV	58	48	5	16	34	21	13	7
LT	50	40	13	17	25	25	16	6
LU	75	70	59	48	37	26	24	16
HU	54	48	21	20	27	13	12	9
MT	:	:	:	:	:	:	:	:
NL	83	75	55	44	26	25	24	16
AT	68	58	39	31	22	17	9	12
PL	48	35	13	14	23	15	12	7
PT	42	37	22	21	24	11	11	7
RO	23	21	5	6	12	5	7	4
SI	58	49	29	24	24	12	20	12
SK	62	55	10	14	21	16	9	9
FI	79	65	35	43	27	22	16	17
SE	76	64	48	38	19	12	19	13
UK	67	62	33	35	22	10	13	14
IS	86	76	47	41	37	33	23	31
NO	80	73	68	49	31	22	23	21

Note: EU27 without MT Source: Eurostat, ICT statistics

### **METHODOLOGICAL NOTES**

Data presented in this publication are based on the results of the Community survey on ICT usage in households and by individuals.

The survey covered households containing at least one person aged 16-74, and individuals aged 16-74. The data collection period was mainly the second quarter of 2007; the reference period was the first quarter of 2007 or the last three months before the interview for data on regular internet use. **Households** were asked about **Internet access** by any member of the household at home. **Individuals** were asked about **Internet use** at home or at any other location. Individuals were also asked about specific **Internet related activities** they had ever carried out, at home or at any other location, in order to measure their skills.

The full set of data including also data on e-shopping, e-government, e-inclusion and e-skills can be found on the Eurostat website, under Data / Science and technology / Information society statistics and in addition in the dedicated section 'Information society statistics / Population and social conditions / Data.

#### **FURTHER INFORMATION**

## **European Statistical Data Support**

Contact details for this support network can be found on the Eurostat Internet site: http://ec.europa.eu/eurostat → Services: Help/Data support

