



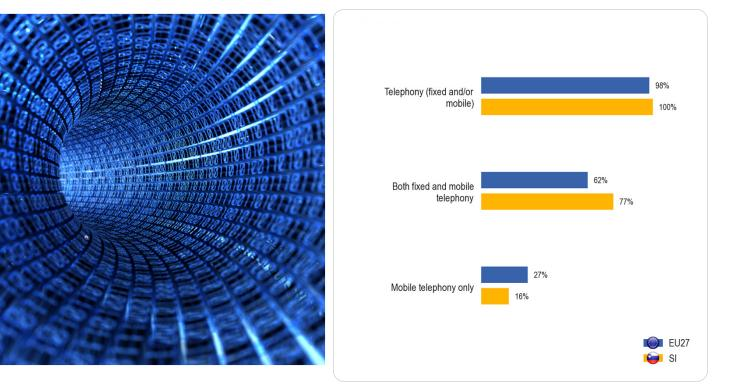
26.836 Number of interviews: 1.018

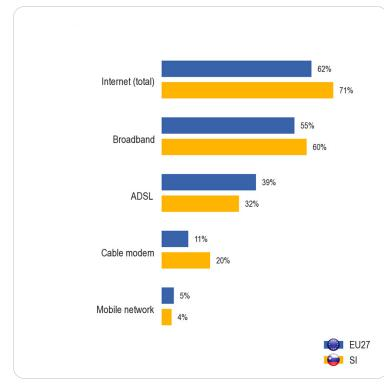
Fieldwork: 09/02-08/03/2011 Fieldwork: 10/02-27/02/2011

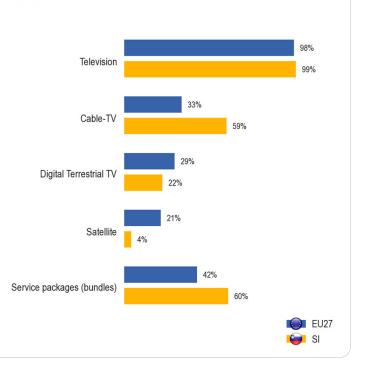


Methodology: face-to-face

#### **KEY INDICATORS** Penetration rates of main services



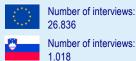




#### **EUROBAROMETER 75.1 RESULTS FOR SLOVENIA**

Pg 1/4





EU27

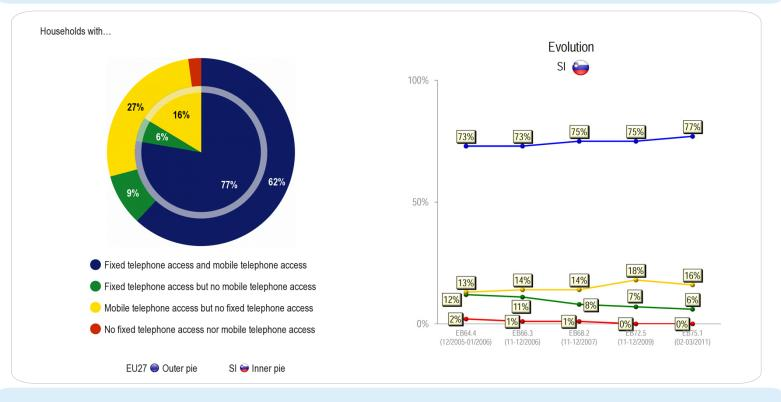
SI

Fieldwork: 09/02-08/03/2011 Fieldwork: 10/02-27/02/2011

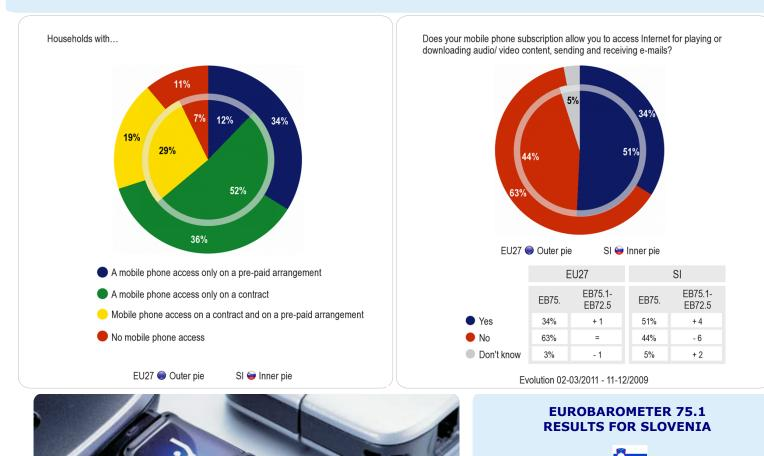


1- Telephone access

Methodology: face-to-face



2- Mobile





Number of interviews: 26.836 Number of interviews: 1.018

EU27

SI

Methodology: face-to-face

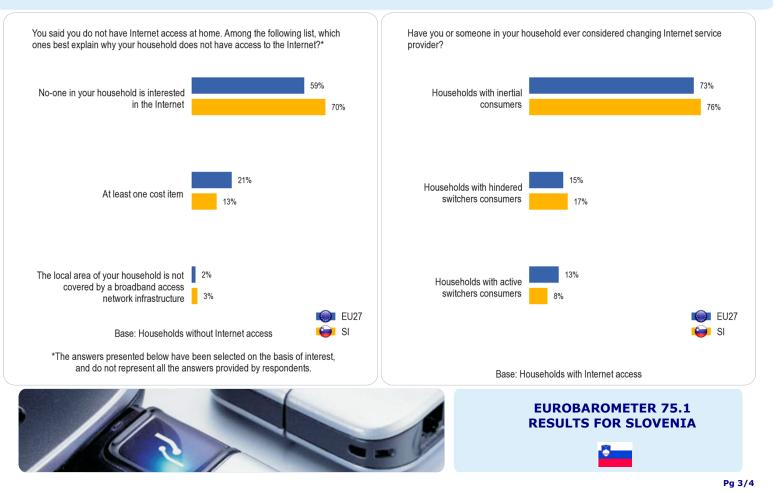
Fieldwork: 09/02-08/03/2011 Fieldwork: 10/02-27/02/2011



#### 3- Internet services and applications

Does any household member, including yourself, use a PC or a wifi connected For each of the following, please tell me whether you totally agree, tend to agree, device, at home to make phone calls over the Internet? tend to disagree or totally disagree. The download/ upload speed 66% 23% 9% and capacity matches your 77% 16% 5% contract conditions In case of problems, your 64% 21% 9% Internet provider gives you a 79% 12% 6% 75° useful answer EU27 🔵 Outer pie SI 🤪 Inner pie 61% 36% 2% Your Internet connection never EU27 SI breaks down 63% 32% 3% EB75.1-EB75.1-EB75.1 EB75.1 EB72.5 EB72.5 EU27 🎑 Total 'Yes' 28% +6 21% - 4 SI 🦢 No 71% - 5 75% + 2 Don't know + 2 Total 'Agree' Total 'Disagree' Don't know 1% - 1 4% Evolution 02-03/2011 - 11-12/2009 Base: Households with Internet access

### 4- Reasons for not having Internet access at home and attitudes to switching provider





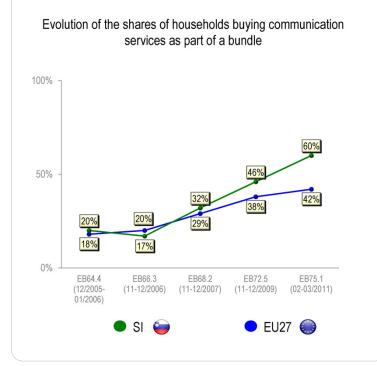
Number of interviews: 26.836 Number of interviews: 1.018

Methodology: face-to-face

Fieldwork: 09/02-08/03/2011 Fieldwork: 10/02-27/02/2011

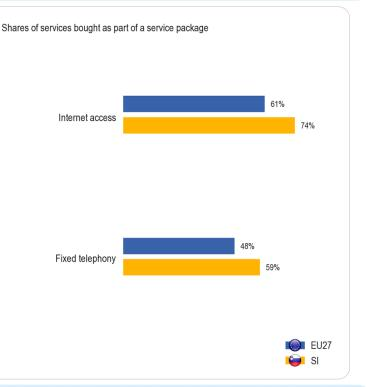


#### 5- Service packages



EU27

SI



#### 6- Switching bundle providers

